# How NZSAR is using data to reduce harm in the search and rescue sector

Jeff Lean, New Zealand Search and Rescue





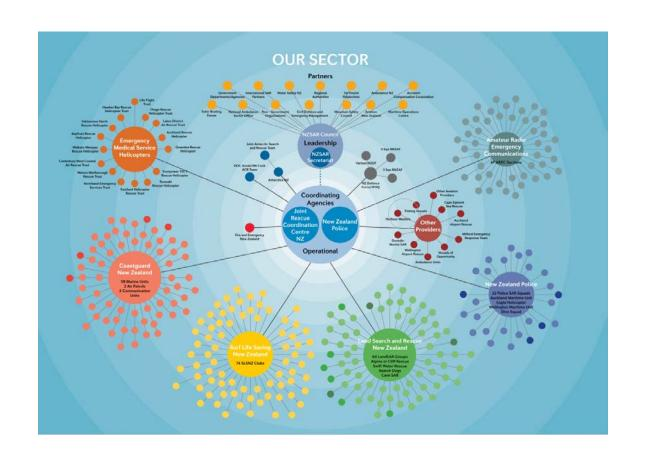




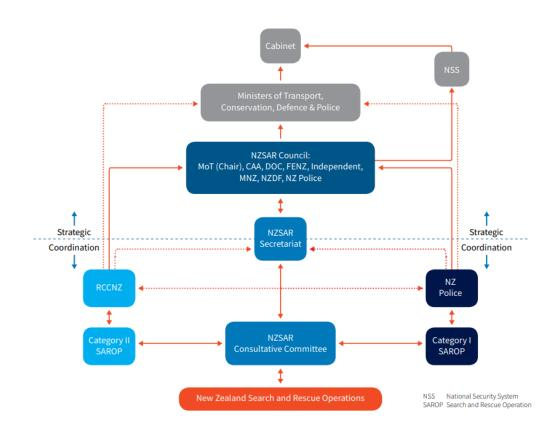




# Who is NZSAR?



### Who is NZSAR?



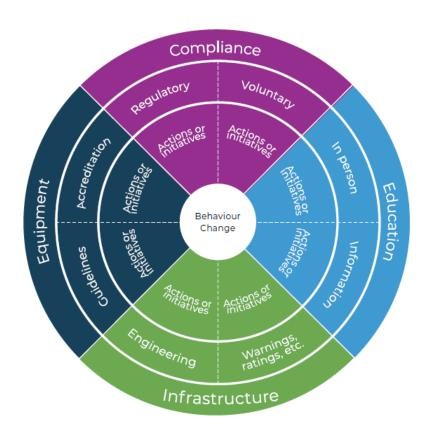
# What are we doing?

- Benchmarking and Prevention Activities (BePA)
- Wanderer Analysis
- Supply and Demand Analysis
- Volunteer Database
- SARdonyx data tool

# **Benchmarking and Prevention**

- NZSAR funds some prevention and preparedness, and data collection initiatives carried out by other agencies
  - Water Safety NZ
  - Mountain Safety NZ
  - Maritime NZ
  - DOC

### **BePA**

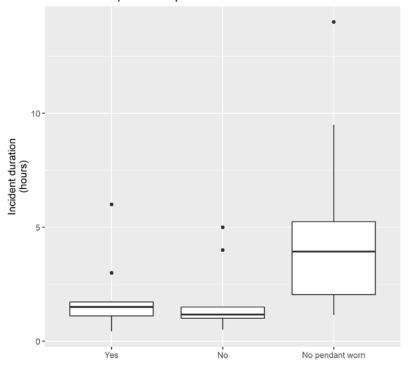


### **WanderSAR**

- Safer Walking Framework
- Not just focused on dementia. Also covers autism, Downs Syndrome, and brain injury
- In 2018, approximately 10% of Land incidents were wanderer related
- Safer Walking Profile form
- Reduction in duration of incidents through use of Wander Pendants

## **WanderSAR**

#### Comparison of pendant use on incident duration

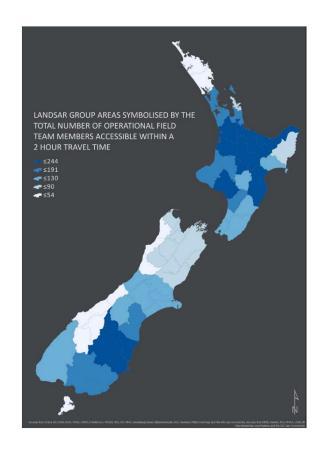


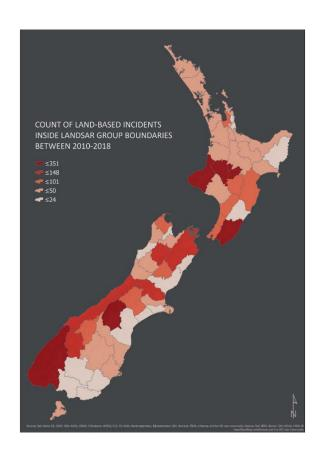
Did a wander pendant help the person to be found?

# **Supply and Demand Analysis**

- SAR capability needs to be situated close enough to where incidents occur
- The appropriate capabilities need to be accessible in a timely fashion
- There needs to be a balance between maintaining sufficient numbers of personnel, and the cost of keeping those personnel current in the necessary skills

# **Supply and Demand**





### **Volunteer Data**

- In order to ensure we have sufficient supply, we need to ensure we have a suitably qualified workforce that is available when and where we need it
- Volunteers form 98.7% of the SAR workforce<sup>1</sup>
- Understanding diversity within SAR can lead to better outcomes
- Case Study: Ngati Porou Surf Lifesaving Club
  - Making use of social media to communicate patrol zones
  - Engaging closely with community

<sup>1</sup> NZSAR Volunteer Study 2019

# **SARdonyx**

- SARdonyx built to be the single point of truth for SAR data for NZ
- Launched on 6 May 2019
- Historical data back to 2010 migrated into SARdonyx, but not all dimensions were compatible
- SARdonyx was designed to enable robust statistical analysis

### The future

- Continuing work on prevention strategies
- More detailed work on supply and demand for SAR
- More detailed understanding of the SAR workforce
- Alignment of data across all SAR agencies
- Development of assurance strategies to ensure the health of the sector
- Transparent data dissemination

### **Questions**

